

Budget Basics: Community Services for Seniors & People with Disabilities

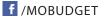


## **FY 2018**

## An introduction to Missouri's funding for services for seniors & people with disabilities

WWW.MOBUDGET.ORG

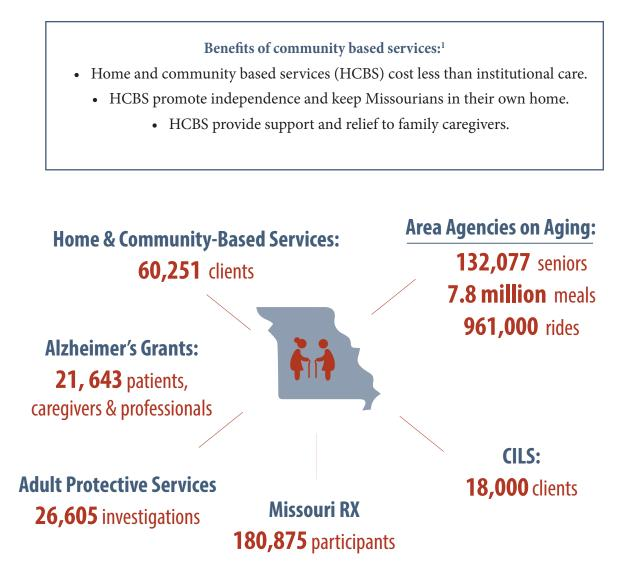




314-833-5111

## **Community Services for Seniors & People with Disabilities**

Missouri provides an array of services that collectively seek to promote the health, independence and safety of Missouri seniors and people with disabilities. These programs are designed to help all Missourians remain in their own home and to fully participate in and contribute to their communities.



This primer is intended to serve as a guide for those who care about programs that serve Missouri's seniors and people with disabilities, and to increase the transparency of the budget by providing information on where key programs can be found in the budget bills. This primer also identifies the major programs that serve seniors & people with disabilities in Missouri. Amounts included are Appropriated and reflect Gubernatorial vetoes, but not any mid-year restrictions that may have been made.

WWW.MOBUDGET.ORG

@MISSOURIBUDGET

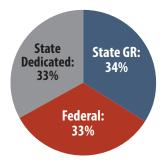
f /MOBUDGET

314-833-5111

## **Budget Basics**

Each year the state takes in and spends approximately \$27 billion.

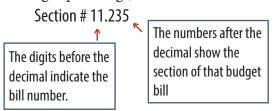
- About one third of the funds come from the federal government for very specific purposes.
- Another third is state revenue dedicated to specific state purposes, like the fuel tax, which is dedicated to transportation.
- Lawmakers have the most authority to allocate the final third, referred to as General Revenue.



Community-based senior services in Missouri are housed within:

- Department of Health & Senior Services (DHSS) Senior and Disability Services (SDS) [HB 10]
- Department of Health & Senior Services (DHSS) Division of Regulation and Licensure [HB 10]
- Department of Social Services (DSS) MOHealthnet [HB 11]
- Department of Transportation (DOT) [HB 4]
- Department of Elementary and Secondary Education (DESE). [HB 2]

In order to track appropriations for a specific program, one must locate the appropriate budget bill and section number. (https://oa.mo.gov/budget-planning/)



See Appendix for a detailed list of specific senior service programs, relevant section numbers, and FY2018 funding levels and sources.

Unless otherwise noted, all data on funding levels & sources, eligibility criteria, and program enrollment & efficacy were obtained from the 2019 Department Budget Requests through the Office of Administration, Division of Budget Planning https://oa.mo.gov/.

WWW.MOBUDGET.ORG

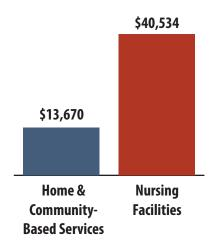
@MISSOURIBUDGET

f /MOBUDGET

## Home and Community-Based Long Term Care

Over the past several decades, the provision of long-term care has shifted from primarily institutional settings to a heavier reliance on care provided within the home and community. This is due in part to changing preferences as well as to the Supreme Court's 1999 Olmstead decision which seeks to prevent the unlawful segregation of people with disabilities in institutions and promotes community living.<sup>2</sup>

## In FY2018, DHHS is projected to serve 60,251 in their own homes as compared to 25,000 in nursing facilities.



Home & Community-Based Services cost an estimated \$13,670 per participant, compared to \$40,534 per nursing facility resident.

**Home and Community-Based Services (HCBS)** afford Medicaid-eligible seniors and adults with physical disabilities control and access to a full array of long-term services and supports in the community that promote independence, health, and quality of life, including:

- personal care & nurse visits
- adult day & respite care
- homemaker services & home delivered meals adaptive equipment

### CHANGES TO HCBS & CDS FY2018

- Eligibility for HCBS raised from 21 to 24 points on assessment scale (patients who receive few than 24 points will no longer qualify for HCBS).
- Cost of consumer directed services may not exceed 60% of the cost of care in a nursing facility.

**Money Follows the Person (MFP)** is a demonstration program which transitions individuals who are elderly, disabled, or who have developmental disabilities from nursing facilities to Home and Community-Based Services.

WWW.MOBUDGET.ORG

@MISSOURIBUDGET

f /MOBUDGET

314-833-5111

## **Community-Based Supports**

**Area Agencies on Aging (AAAs)** provide supportive services to seniors through provisions of the Older Americans Act of 1965.<sup>3</sup> The services, which are administered by ten Area Agencies on Aging, are funded by a patchwork of federal, state and local funding, and are available to seniors statewide (with some local variations).

### In FY2017 the AAAs provided 9.9 million units of services to over 132,000 seniors in Missouri.



		Units	Distinct Clients
Keep seniors	Personal Care	16,989	434
in their homes and community	Homemaker	70,188	1,595
	Case Management	43,501	14,175
	Transportation	960,935	15,289
Provide	Home Delivered Meals	5,738,887	35,697
nutritious meals	Congregate Meals	2,092,825	63,258
Support family caregivers	Assistance	13,266	3,527
	Respite	81,015	852
Promote health & well-being	Exercise	62,807	2,241
	Screenings	13,550	2,740
	Medication Management	1,762	435
Prevent and detect elder abuse	Elder Abuse	541	520
	Legal Assistance	11,484	2,142

#### What do AAAs do?

**Centers for Independent Living (CILS)** provide supportive services to Missourians with disabilities to maintain their independence and remain in their homes and communities.

### The 22 CILS are projected to serve 18,000 Missourians in FY2018.

**Naturally Occurring Retirement Communities (NORCS)** establish programs, supports, and services within local communities that allow seniors in designated geographic areas with high proportions of older adults to remain in the community rather than entering a long-term care facility. These programs support the healthy aging of older adults through increased community involvement and easy access to services that include transportation, socialization and education, assistance with household maintenance, healthcare, and security.

### It is projected that in FY2018 this program will reach 1,162 seniors.

WWW.MOBUDGET.ORG

@MISSOURIBUDGET

f /MOBUDGET

**Alzheimer's grants** provide funding for organizations that serve patients and families dealing with Alzheimer's and other dementia-related diseases, to provide caregiver respite, peer-to-peer counseling, and caregiver safety training programs such as those that prevent wandering. This program will serve an estimated 21,643 caregivers or professionals and persons with dementia in FY2018.

**The Missouri Rx Plan** provides pharmaceutical benefits to elderly and disabled Missourians who are struggling financially and facilitates coordination of benefits between the Missouri Rx plan and the federal Medicare Part D drug benefit program.



# **180,875** MO Rx members monthly

projected monthly average

### Missouri Rx Eligibility & Benefits

- Available to elderly and disabled Missourians who are eligible for Medicare and Medicaid (dual eligibles)
- Covers 50% of members' out of pocket costs (after Medicare Prescription Drug Plan payment).
- Does not cover Medicare Part D premiums

### SB139:

- Beginning July 1st, 2017 Missourians eligible for Medicare only (non-dual eligibles) are no longer eligible for MO Rx.
- DSS projects that nearly 60,000 Missourians will be cut from this program in FY2018.

@MISSOURIBUDGET

f /MOBUDGET

## **Transportation**

**Senior and disabled transit** provides funding for essential transportation programs, including the purchase of vehicles for non-profit agencies serving senior citizens and persons with disabilities that have limited access to their communities where public transportation is unavailable or insufficient.

### Provided 2.9m one way trips in FY2016 at a cost of \$6.58 per ride

The Missouri Elderly and Handicapped Transportation Assistance Program (MEHTAP)

partially matches the local share of funds used to provide essential transportation programs for seniors and/or persons with disabilities. The MEHTAP program provides 5.3 million rides annually.

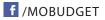
### Average cost per trip to seniors is estimated at \$7.95 in FY2018.

## **Employment**

**Vocational Rehabilitation Services** helps individuals with physical or mental disabilities to choose, prepare for, and engage in employment in order to mazimize independence and integration into the community. **This program will serve 28,500 individuals in FY2018.** 

**Sheltered workshops** provide employment to adults with severe disabilities who are unable to secure employment. There are 90 sheltered workshops in Missouri that are reimbursed for each employee at a rate of \$95 per 30 hour work week. **This program will provide employment for approximately 7,000 individuals in FY2018.** 





## **Protective Services**

Adult Protective Services provides short-term intervention services to eligible adults who have been victims of abuse, neglect, or financial exploitation. These individuals can obtain temporary and emergency services to assist them in remaining safely in their homes and communities including case management follow-up; emergency food, shelter, and caregiver services; financial and economic assistance; legal assistance; medical care; home support and temporary housing; and social and educational services.

### In FY2018 it is estimated that APS will complete 26,605 investigations into abuse or neglect.


Funding for field staff who investigate claims of abuse and neglect is housed in the program operation budget for the Division of Senior and Disability Services. This budget also includes the **Long-Term Care Ombudsmen Program** that oversees advocacy for the rights of long-term care residents and the **Central Registry Unit** (a hotline that registers complains of abuse, neglect, and exploitation of seniors and the disabled).

**The Family Care Safety Registry** provides background screenings to employers and individuals or families who want to hire a caregiver for a child or disabled or senior adult.

**Regulatory and licensing programs** provide an essential service in ensuring that institutional and home based long-term care services in Missouri meet quality and safety standards.

- The Board of Nursing Home Administrators consists of ten individuals appointed by the governor who are responsible for establishing qualifications for licensure, testing standards, and license renewal requirements of individuals who serve as a licensed administrator in a skilled, intermediate care, assisted living facility, or residential care facility.
- Home Care and Rehabilitative Standards inspects home health and hospice agencies to assure state and federal requirements are met, patient rights are protected and promoted, and quality care is provided.
- **The Long Term Care Program** licenses and conducts inspections of long-term care facilities and adult day care facilities; reviews and approves applications; completes building plan reviews; administers the certified nurse aide, certified medication technician, and level one medication aide programs; and takes enforcement actions as needed.



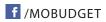


## Appendix

Amounts shown are Appropriated and reflect Gubernatorial vetoes, but do not include any mid-year restrictions that may have been made.

Program	Department	Budget	FY18 GR	FY18 Federal	FY18 Other	FY18 TOTAL
	Budget	Section				
Senior and Disability	DHSS	10.800	\$10,027,457	\$11,595,443	\$0	\$21,622,900
Services Program						
Operations						
Medicaid Home	DHSS	10.810	\$312,589,952	\$598,892,337	\$0	\$911,482,289
and Community-Based						
Services (TOTAL)						
Money Follows the Person	DSS	11.430	\$0	\$532,549	\$0	\$532,549
OAA – AAAs	DHHS	10.815	\$11,805,720	\$34,500,000	\$1,388,865	\$47,694,585
NORCS	DHHS	10.825	\$150,000	\$0	\$0	\$150,000
Alzheimer's grants	DHHS	10.820	\$550,000	\$0	\$0	\$550,000
Missouri RX Plan	DSS	11.435	\$6,907,477	\$0	\$4,655,326	\$11,562,803
Senior & Disabled Transit	DOT	4.455	\$0	\$10,600,000	\$0	\$10,600,000
Missouri Elderly	DOT	4.460	\$1,194,129	\$0	\$1,274,478	\$2,468,607
and Handicapped						
Transportation Assistance						
Program (MEHTAP)						
Centers for Independent	DESE	2.145	\$1,060,000	\$1,292,546	\$390,556	\$2,711,302
Living (CILS)					ļ	
Sheltered Workshops	DESE	2.175	\$26,041,961	\$0	\$0	\$26,041,961
Vocational Rehabilitation	DESE	2.040	\$14,191,795	\$52,395,734	\$1,400,000	\$67,987,529
Services						
Adult Protective Services	DHHS	10.805	\$290,927	\$167,026	\$0	\$457,955
Family Care Safety Registry	DHHS	10.900	\$669,267	\$212,371	\$0	\$881,638
Board of Nursing	DHHS	10.900	\$106,469	\$12,012	\$0	\$118,481
Home Administrators						
Home Care and	DHHS	10.900	\$455,196	\$993,208	\$0	\$1,448,404
Rehabilitative Standards						
Long Term Care Program	DHHS	10.900	\$4,220,039	\$8,344,734	\$2,610,062	\$15,174,835





### Notes

- 1. Fox-Grage, W., & Walls, J. (2013). State studies find home and community-based services to be cost-effective. Spotlight. Washington, DC: AARP Public Policy Institute.
- 2. MO DMH "The Olmstead Fact Sheet" https://dmh.mo.gov/dd/olmstead/factsheet.html
- 3. *The Older Americans Act: Aging Well Since 1965*, online at: http://www.ma4web.org/wp-content/uploads/2015/06/OAA-Brief-Final.pdf

